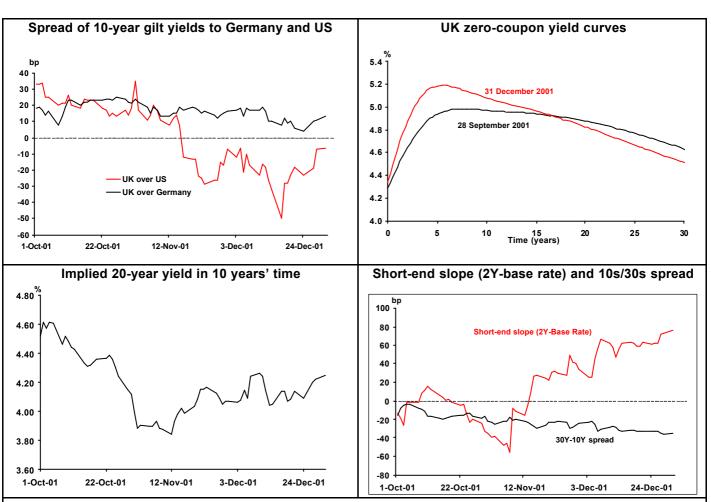
United Kingdom Debt Management Office



Quarterly Review

October - December 2001

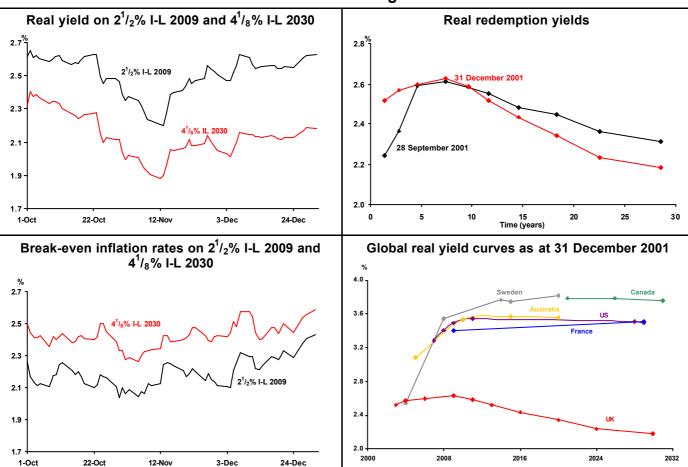


Conventional gilts

The Bank of England lowered its repo rate twice during the quarter in October and November. These rate reductions, along with signs of continued consumer strength in the UK and less negative data from the United States, created an increased expectation that short rates in the UK may be at, or near, their trough. As a result the short-end of the yield curve steepened. During the quarter the spread of the 2-year yield over the Bank's repo rate increased from –15.28bp to +75.66bp. This relative underperformance of the short and medium sector, taken with the reduction in yields at the long-end of the curve, resulted in a reinversion of the curve at longer maturities; at the start of the quarter the spread of 30-year yields over 10-year yields was –18.18bp but this fell to –38.20bp by the end of the period. The spread of 10-year gilt yields over Germany and the United States also fell during the quarter; against the 10-year US Treasury this spread reached a low of –50bp on 17 December, although it came back somewhat later in the month. As a result of this long-end reinversion, the implied 20-year yield in 10 years' time fell to 3.84% by mid-November and, although increasing during December, finished the quarter lower at 4.25%.

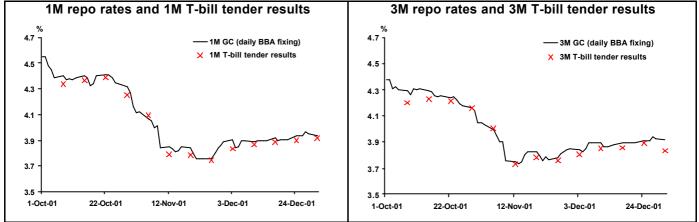


Index-linked gilts



In common with conventional gilts, the long-end of the real yield curve outperformed during the quarter. The real yield on the $2\frac{1}{2}$ % I-L 2009 gilt increased by 2bp, finishing the period at 2.63%; in contrast, the real yield on the $4^{1}/_{8}$ % I-L 2030 fell from 2.32% to 2.18% during the quarter. As a result long-dated index-linked gilts outperformed conventional gilts, with an 11bp increase in the break-even inflation rate in the 30-year sector of the curve during the quarter.

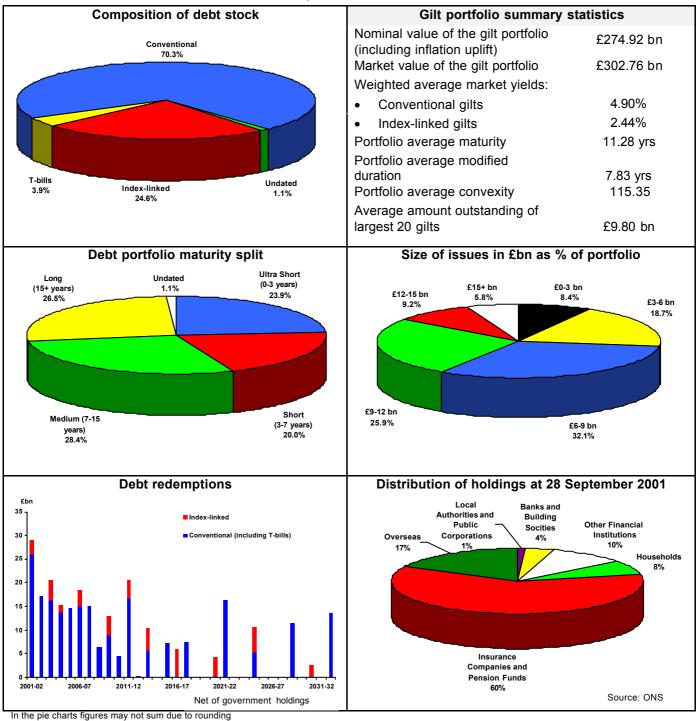
On 15 January 2002 the DMO published its response to the replies received to its consultation paper on index-linked re-design published on 7 September 2001.



Treasury bills and cash management

Weekly tenders of 1-month and 3-month T-bills were maintained throughout the quarter. The size of the 3-month T-bill tenders was increased from £500mn to £700mn during the quarter and weekly 1-month T-bill tender sizes peaked around the beginning of December at £1bn. This increase in tender sizes expanded of the overall stock of T-bills from £2.7bn on 1 October 2001 to £11.2bn on 31 December 2001. During the period 1-month bills were sold at an average 4.53bp below the repo rate and 3-month bills at an average of 3.66bp lower than the corresponding repo rate.

Details of the debt portfolio as of 31 December 2001



2000-01 and 2001-02 financing requirements

Note: figures may not sum due to	Budget 2001	2000-01	Budget 2001	PBR 2001
rounding	financing requirement	Outturn	Financing requirement	Financing requirement
	for 2000-01		for 2001-02	for 2001-02
CGNCR forecast	-33.3	-35.2	0.3	6.3
Replacing foreign currency debt	9.3	9.4	1.3	1.3
Redemptions	18.6	18.6	17.8	17.8
Debt buy-backs	5.5	5.7	1.0	0.5
Residual from 1999-2000	-12.8	-12.8	na	na
Financing requirement	-12.7	-14.3	20.4	25.9
Less				
National Savings contribution	-0.7	-0.6	-3.0	0.0
DMO cash deposit at Bank of England	-0.2	-0.5	0.3	0.3
Net financing requirement	-11.8	-13.2	23.1	25.6
Change in Ways and Means	-3.6	-3.6	0.0	0.0
Change in planned Treasury bill stock	-6.5	-6.7	5.0	6.4
Change in levels of net short-term debt	-11.7	-12.9	4.6	5.2
Gilt sales planned during year	10.0	10.0	13.5	14.0

Gilt auction results Q4 2001

Auction date	Issue amount (nominal)	Stock	Cover	Yield tail	Average accepted price	Yield at average price
24-Oct-01	£425mn ^a	21⁄2% I-L 2016	2.63	N/A ^b	£213.00	2.39%
6-Dec-01	£2,750mn	5% 2025	1.97	1bp	£104.93	4.65%

Progress against the 2001-02 gilts remit as at 31 December 2001

(£mn)	Conventional gilts		Index-linked gilts	Total	
	Short (0-7 years)	Medium (7-15 years)	Long (>15 years)		
Remit plans	0	4,750	5,500	3,750	14,000
Outright sales to date	0	2,469	5,388	2,716	10,573
Remaining	0	2,281	112*	1,034	3,427

*no more long conventional gilt sales are planned in the 2001-02 financial year.

Treasury bill tender results Q4 2001

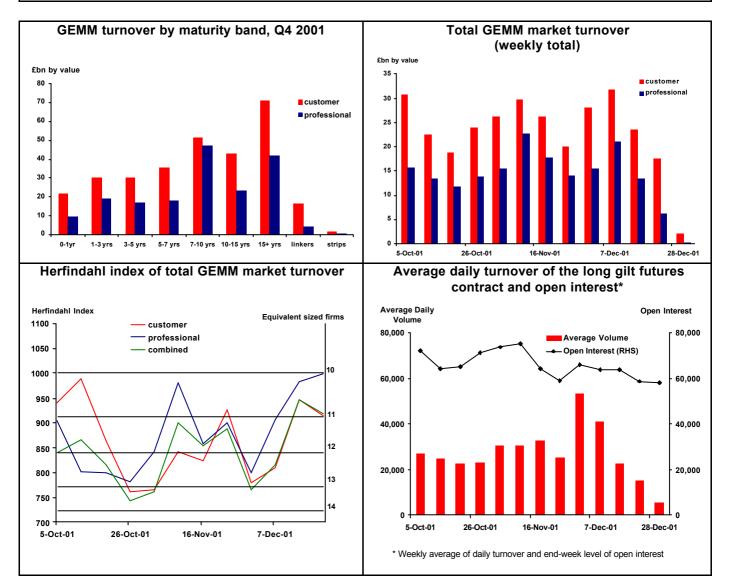
Tender date	Stock amount (£mn)	Average yield (%)	Average price (£)	Cover	Yield tail (bp)
1 month T-bills					
5-Oct	300	4.3371	99.6684	8.13	1
12-Oct	300	4.3667	99.6661	9.52	0
19-Oct	300	4.3907	99.6643	8.33	1
26-Oct	300	4.2485	99.6751	8.29	0
2-Nov	500	4.0932	99.6870	6.99	0
9-Nov	500	3.7886	99.7102	7.66	0
16-Nov	750	3.7838	99.7106	6.69	1
23-Nov	900	3.7435	99.7137	6.39	1
30-Nov	1000	3.8323	99.7069	5.23	2
7-Dec	1000	3.8650	99.7044	6.27	1
14-Dec	1000	3.8849	99.7029	6.32	1
21-Dec	600	3,9000	99.7017	5.43	0
28-Dec	600	3.9150	99.7006	4.37	1
3 month T-bills					
5-Oct	500	4.2000	98.9637	7.45	0
12-Oct	500	4.2280	98.9569	7.01	2
19-Oct	500	4.2145	98.9602	7.98	2
26-Oct	500	4.1584	98.9739	7.78	0
2-Nov	500	4.0035	99.0117	7.18	2
9-Nov	600	3.7291	99.0789	7.96	2 0 2 0
16-Nov	700	3.7821	99.0659	8.36	1
23-Nov	700	3.7579	99.0718	6.31	0
30-Nov	700	3.8069	99.0598	5.36	1
7-Dec	700	3.8485	99.0496	6.26	2
14-Dec	700	3.8571	99.0475	6.60	1
21-Dec	700	3.8900	99.0395	5.36	0
28-Dec	700	3.8333	99.0338	5.31	1

Details of market turnover

Stock	Market value of trades (£mn)	% of value of all gilt trades	Turnover Ratio ^a	Number of bargains ('000s)	Average bargain size (£mn)
9% Conversion 2011	67,759	13%	9.61	4	17
6% Treasury 2028	42,526	8%	3.02	8	6
5% Treasury 2012	37,500	7%	3.33	9	4
71/2% Treasury 2006	32,451	6%	2.46	8	4
4¼% Treasury 2032	28,919	5%	2.20	6	5
8% Treasury 2021	27,552	5%	1.17	7	4
61/2% Treasury 2003	26,838	5%	3.22	5	6
81/2% Treasury 2005	23,259	4%	1.97	5	5
6¼% Treasury 2010	23,199	4%	4.40	4	6
7% Treasury 2002	22,614	4%	2.47	3	9
5¾% Treasury 2009	22,260	4%	2.36	11	2
8% Treasury 2015	21,891	4%	2.25	5	5
7¼% Treasury 2007	18,259	3%	1.47	9	2
6¾% Treasury 2004	17,967	3%	2.60	6	3
5% Treasury 2025	15,006	3%	2.72	3	6
9% Treasury 2008	14,895	3%	2.19	3	5
5% Treasury 2004	12,780	2%	1.71	5	2
8% Treasury 2013	10,952	2%	1.39	2	7
8% Treasury 2003	9,196	2%	1.24	3	3
7% Treasury 2001	6,940	1%	0.54	1	12
Total market	527,660			137	4

The top twenty stocks account for 91% of total market turnover.

This information is based on provisional information provided by the London Stock Exchange and should only be treated as indicative. ^a The total nominal value of the stock traded over the quarter relative to the nominal amount outstanding at the end of quarter.



Stocks in issue at 31 December 2001 (£mn nominal)

Conventional gifts Redemption date Amount in issue Amount netwipped from DMCNNLCP holdings 78. Treasury 2002 07.Jun-02 9500 313 198 98. Treasury 2002 07.Jun-02 8527 13 198 98. Treasury 2003 07.0,00 05.05142 2050 - 214 98. Treasury 2003 07.0,00 14.1,00 1998 - 418 97.6. Treasury 2004 07.Jun-04 7408 365 324 97.6. Treasury 2004 14.Jul-04 543 - 32 97.6. Treasury 2004 07.Jun-04 7408 32 215 183 97.6. Treasury 2006 07.60=0 3857 - 33 417 33 110 192 52 525 185 11700 1215 188 56 55 57 163 1700 125 152 152 152 152 152 152 152 152 152 152 152 152 152 152 <	Stocks in issue at 31 December 2001 (£mn hominal)					
9%% Treasury 2002 02 27-Aug-02 6527 - 0108 6% Treasury 2003 10-Jun-03 6398 - 0418 6% Treasury 2003 07-De-03 77897 29 0208 6% Treasury 2004 07-Jun-04 7498 30 385 7% Funding 1999-204 14-Jul-04 543 - 32 6% Treasury 2004 07-Jun-04 7498 30 385 7% Funding 1999-204 14-Jul-04 543 - 32 6% Treasury 2004 07-De-05 11700 - 10 2%% Conversion 2005 07-De-06 11700 215 168 8% Treasury 2006 07-De-06 11700 152 132 7% Treasury 2007 16-Jul-07 4530 - 254 7% Treasury 2007 17-De-07 11000 152 132 7% Treasury 2007 07-De-07 11000 152 132 7% Treasury 2007 17-De-09 5827 23 024 7% Treasury 2007 17-De-09 5827 23 024 7% Treasury 2007 17-De-09 5827 23 024 7% Treasury 2010 25-Nov-10 4750 - 256 7% Treasury 2012 07-Aur-12 10079 - 256 7% Treasury 2012 07-Aur-12 10079 - 256 7% Treasury 2012 07-Aur-12 10079 - 256 7% Treasury 2012 07-Aur-12 10500 300 105 5% Treasury 2012 07-Aur-12 15500 4-0 38% Treasury 2012 07-Aur-12 15500 4-0 38% Treasury 2012 07-Aur-12 15500 4-0 30 7% Treasury 2012 07-Aur-12 15500 4-0 30 7% Treasury 2012 07-Aur-13 15500 4-0 30 7% Treasury 2012 07-Aur-14 15000 5934 450 7.3 6% Treasury 2012 07-Aur-25 5250 - 3 3 6% Treasury 2025 07-Aur-25 5250 - 3 3 7% Treasury 2025 07-Aur-25 5250 - 3 3 7% Treasury 2025 07-Aur-25 5250 - 3 3 7% Treasury 2025 07-Aur-27 1550 4-0 32% H-Treasury 2023 20-Aur-14 5577 132 48% Treasury 2025 07-Aur-27 1580 4-0 32% H-Treasury 2020 16-Aur-14 32% H-Treasury 2020 20-7-Aur-27 1550 32% Treasury 2030 20-7-Aur-28 32% H-Treasury 2030 20-7-Aur-29 32% H-Treasury 2030 20-7-4-4-9 32% H-Treasury 2	Conventional gilts	Redemption date	Amount in issue	Amount held in stripped form	DMO/NILO* holdings	
9%% Treasury 2002 02 27-Aug-02 6527 - 0108 6% Treasury 2003 10-Jun-03 6398 - 0418 6% Treasury 2003 07-De-03 77897 29 0208 6% Treasury 2004 07-Jun-04 7498 30 385 7% Funding 1999-204 14-Jul-04 543 - 32 6% Treasury 2004 07-Jun-04 7498 30 385 7% Funding 1999-204 14-Jul-04 543 - 32 6% Treasury 2004 07-De-05 11700 - 10 2%% Conversion 2005 07-De-06 11700 215 168 8% Treasury 2006 07-De-06 11700 152 132 7% Treasury 2007 16-Jul-07 4530 - 254 7% Treasury 2007 17-De-07 11000 152 132 7% Treasury 2007 07-De-07 11000 152 132 7% Treasury 2007 17-De-09 5827 23 024 7% Treasury 2007 17-De-09 5827 23 024 7% Treasury 2007 17-De-09 5827 23 024 7% Treasury 2010 25-Nov-10 4750 - 256 7% Treasury 2012 07-Aur-12 10079 - 256 7% Treasury 2012 07-Aur-12 10079 - 256 7% Treasury 2012 07-Aur-12 10079 - 256 7% Treasury 2012 07-Aur-12 10500 300 105 5% Treasury 2012 07-Aur-12 15500 4-0 38% Treasury 2012 07-Aur-12 15500 4-0 38% Treasury 2012 07-Aur-12 15500 4-0 30 7% Treasury 2012 07-Aur-12 15500 4-0 30 7% Treasury 2012 07-Aur-13 15500 4-0 30 7% Treasury 2012 07-Aur-14 15000 5934 450 7.3 6% Treasury 2012 07-Aur-25 5250 - 3 3 6% Treasury 2025 07-Aur-25 5250 - 3 3 7% Treasury 2025 07-Aur-25 5250 - 3 3 7% Treasury 2025 07-Aur-25 5250 - 3 3 7% Treasury 2025 07-Aur-27 1550 4-0 32% H-Treasury 2023 20-Aur-14 5577 132 48% Treasury 2025 07-Aur-27 1580 4-0 32% H-Treasury 2020 16-Aur-14 32% H-Treasury 2020 20-7-Aur-27 1550 32% Treasury 2030 20-7-Aur-28 32% H-Treasury 2030 20-7-Aur-29 32% H-Treasury 2030 20-7-4-4-9 32% H-Treasury 2	70/ Traceury 2002	07 100 00	0000	212	100	
9% Treasury 2002-2006 05-Oci-0.2 2050 - 214 9% Treasury 2003 06-Jun-0.3 69899 - 0 10% Treasury 2003 06-Jun-0.3 69899 - 0 90% Treasury 2004 07-Uu-0.4 7406 53 283 37% Funding 1989-2004 14-Jun-0.4 543 - 32 97% Conversion 2005 18-Ap-0.5 4374 - 0 97% Treasury 2006 07-Dec-05 1373 110 192 97% Treasury 2007 07-Dec-05 1373 110 192 97% Treasury 2007 07-Dec-07 110000 152 132 97% Treasury 2007 07-Dec-09 8427 2.3 242 97% Treasury 2001 25-Nuo-10 4577 - 26 97% Treasury 2010 25-Nuo-10 4577 2.3 242 97% Treasury 2010 25-Nuo-10 4577 2.3 242 97% Treasury 2010 25-Nuo-10 47737 - 2.6 <t< td=""><td></td><td></td><td></td><td>313</td><td></td></t<>				313		
8% Treasury 2003 10 Jun 03 6999 - 418 6% Treasury 2003 07 Dec 03 7987 29 2005 07 Dec 03 7987 29 2016 Treasury 2004 004 15 Jun 04 16 500 - 373 37.6 Function 2004 004 15 Jun 04 16 500 - 373 37.6 Function 2005 07 Dec 05 14 Jun 04 16 500 - 373 37.6 Function 2005 07 Dec 06 1370 110 192 7% Treasury 2006 07 Dec 06 13700 215 168 47.6 Treasury 2006 07 Dec 06 117000 215 168 47.6 Treasury 2007 15 Jul 07 14 Jun 07 12 57.6 Treasury 2008 07 Dec 06 14700 152 125 168 57.6 Treasury 2008 07 Dec 06 14700 152 125 168 57.6 Treasury 2008 07 Dec 06 14700 152 125 168 57.6 Treasury 2008 07 Dec 06 14700 152 125 168 57.6 Treasury 2008 07 Dec 08 Sep 04 1000 152 125 168 57.6 Treasury 2008 07 Dec 08 Sep 04 1000 152 125 168 57.6 Treasury 2008 07 Dec 08 Sep 04 1000 152 125 168 57.6 Treasury 2008 07 Dec 08 Sep 04 1000 152 125 168 57.6 Treasury 2010 25 Nov -10 4750 - 289 9% Conversion 2011 12 Jul 15 273 - 829 9% Conversion 2011 12 Jul 15 273 - 829 9% Conversion 2011 07 Jun -21 16500 300 165 5% Treasury 2015 07 Dec 15 7288 450 83 8% Treasury 2015 07 Dec 15 7288 450 83 8% Treasury 2015 07 Dec 15 7288 450 83 8% Treasury 2021 07 Jun -21 16500 300 105 5% Treasury 2023 07 Jun -21 13300 1660 62 168 Treasury 2023 07 Jun -21 13500 40 2 17.6 Redemption date Amount In Issue Monther Monther Molding MONINLO [*] Treasury 2023 07 Jun -22 13580 - 3 3 (5 Treasury 2024 17 Jun -22 13580 - 3 3 (5 Treasury 2025 07 Mar -25 5250 - 3 3 (5 Treasury 2028 07 Jun -22 13580 - 3 3 (5 Treasury 2028 07 Jun -22 13580 - 3 3 (5 Treasury 2028 07 Jun -22 13580 - 3 3 (5 Treasury 2028 07 Jun -22 13580 - 3 3 (5 Treasury 2028 07 Jun -22 13580 - 3 3 (5 Treasury 2028 07 Jun -22 13580 - 3 3 (5 Treasury 2020 20 May 03 2700 - 3 2 (5 H Treasury 2020 20 May 03 2700 - 3 2 (5 H Treasury 2020 20 He Apr 20 4175 8711 0 2 (5 H Treasury 2020 21 He Apr 20 4175 8711 0 2 (5 H Treasury 2020 21 He Apr 20 4175 8711 0 2 (5 H Treasury 2020 21 He Apr 20 4175 8711 0 2 (5 H Treasury 2020 21 He Apr 20 4175 8711 0 2 (5 H Treasury 2020 21 He Apr 20 4175 871 12 3 (5 H				-		
10% Treasury 2003 00-8-pc-03 1768 - 0 6% Treasury 2004 07-Jun-04 7498 36 365 6% Treasury 2004 07-Jun-04 7498 36 365 6% Treasury 2004 26 how 16 6594 - 37 6% Treasury 2005 07-Dec-05 10373 110 192 7%% Treasury 2006 06-8-pc-06 3857 - 334 7%% Treasury 2006 07-Dec-06 11700 215 168 8% Treasury 2007 16-Jul-07 4530 - 224 7%% Treasury 2006 07-Dec-07 11000 152 132 5% Treasury 2007 10-Jul-07 4530 - 264 7%% Treasury 2007 10-Jul-01 4750 - 26 5% Treasury 2010 25-Nov-10 4750 - 26 5% Treasury 2012 07-Jun-21 8000 - 334 5% Treasury 2012 07-Jun-21 10570 - 26 5% Treasury 2012 07-Jun-21 10500 - 36 5% Treasury 2012 07-Jun-21 10500 - 36 5% Treasury 2012 07-Jun-21 10500 300 105 5% Tre				-		
6/% Treasury 2003 07-Dec-03 7987 29 208 Sr Treasury 2004 17.4.JuC4 643				-		
5% Treasury 2004 07 -Jun-04 7408 36 365 355 32% Funding 1999-2004 14-Jul-04 643 - 373 373 373 374 375 375 375 375 375 375 375 375 375 375		08-Sep-03		-		
3/3% Funding 1999-2004 14-Jul-04 643 - 32 9/3% Conversion 2005 18-Apr-05 4374 - 0 9/3% Treasury 2006 07-Dec-05 10373 110 192 7/3% Treasury 2006 07-Dec-05 10373 110 192 7/3% Treasury 2007 07-Dec-07 11700 1 184 7/3% Treasury 2008-2012 10-Sep-08 10000 1 157 9% Treasury 2008 13-Oct-08 5441 - 0 9% Treasury 2008 07-Dec-09 8827 23 242 6% Treasury 2008 13-Oct-08 5441 - 0 9% Treasury 2010 25-Nov-10 47550 - 269 9% Treasury 2012 2015 26-Jan-12 8007 - 34 9% Treasury 2015 07-Dec-15 7288 450 83 9% Treasury 2015 07-Jun-21 16500 300 105 9% Treasury 2026 07-Mun-25 5250 - 179 18% Treasury 2026 07-Mun-25 13580 40 2 106 154/W Treasury 2032 07-Jun-21 16500 1660 66 2% Treasury 2026 07-Mun-25 5250 <td< td=""><td>61/2% Treasury 2003</td><td>07-Dec-03</td><td>7987</td><td></td><td>208</td></td<>	61/2% Treasury 2003	07-Dec-03	7987		208	
32% Funding 1999-2004 14-Jul-04 643 - 373 92% Conversion 2005 18 Apr-05 4374 - 0 92% Conversion 2005 07-Dec-05 1374 - 0 92% Treasury 2006 08-Sep-06 3857 - 384 92% Treasury 2007 07-Dec-07 1100 152 132 92% Treasury 2008 13-Oct-08 5441 - 0 92% Treasury 2010 25-Nov-10 47550 - 269 92% Conversion 202015 27-Marc-12 00779 - 326 93% Treasury 2017 07-Jun-21 16500 300 105 93% Treasury 2015 07-Jun-21 16500 300 105 93% Treasury 2025 07-Marc-25 128 450 2 94% Treasury 2026 07-Jun-21 16500 300 105 2	5% Treasury 2004	07-Jun-04	7408	36	365	
6%% Treasury 2004 28-Nov-04 6500 - 373 9%% Conversion 2005 18-Ayr-05 4374 - 0 9%% Treesury 2006 07-Dec-05 10373 110 192 7%% Treesury 2006 07-Dec-06 11700 215 164 7%% Treesury 2008 07-Dec-07 11000 152 323 5%% Treesury 2008 13-Oct-08 5441 - 0 5%% Treesury 2009 07-Dec-09 8827 23 242 5%% Treesury 2010 25-Nov-10 4750 - 289 60rversion 2011 12-Jul-11 5273 - 82 7%% Treesury 2012 27-Mar-12 10979 - 286 8% Treesury 2012 07-Mar-12 10979 - 286 8% Treesury 2012 07-Mar-25 5250 - 3 8% Treesury 2025 07-Mar-25 5250 - 3 8% Treesury 2024 07-Jun-32 1380 40 2 164/5% Treesury 2025 </td <td></td> <td>14-Jul-04</td> <td>543</td> <td>-</td> <td>32</td>		14-Jul-04	543	-	32	
9/% Conversion 2005 18-Apr-05 4374 - 0 9/% Treasury 2006 07-De-05 10373 110 192 7% Treasury 2006 07-De-05 10373 110 192 7% Treasury 2007 16-Jul-07 4530 - 254 8% Treasury 2020 17-De-06 11700 152 132 152 132 153 152 132 153 153 153 153 154 175 155 15 155 155 155 15 155	63/% Treasury 2004			_		
82% Treasury 2005 07.0ec.05 10373 110 192 7%% Treasury 2006 07.0ec.06 11700 215 168 7%% Treasury 2007 07.0ec.07 110000 152 132 5% Treasury 2007 07.0ec.07 110000 152 132 5% Treasury 2007 07.0ec.07 110000 152 132 5% Treasury 2008 07.0ec.08 8827 23 242 6% Treasury 2010 25.Nov-10 4750 - 269 9% Conversion 2011 12.Jul-11 5273 - 82 9% Conversion 2011 12.Jul-11 5273 - 82 9% Conversion 2011 12.Jul-11 5273 - 82 9% Treasury 2012 07.Mar-12 19979 - 26 8% Treasury 2012 07.Alec-15 7288 450 83 9% Treasury 2012 07.Mar-25 550 0 0 13 9% Treasury 2028 07.0ec-15 7288 1660 66 2				_		
7%% Treasury 2006 00-Sep-06 3847 334 8% Treasury 2007 16-Jul-07 4530 254 7%% Treasury 2007 07-Dec-07 11000 152 132 5% Treasury 2008 13-Oct-07 11000 157 7% Treasury 2012 10-Sep-08 1000 157 5% Treasury 2010 07-Dec-07 1450 23 29 5% Treasury 2010 07-Dec-10 8470 23 9% Conversion 2011 12-Jul-11 5273 22 7% Treasury 2012 07-Mar-12 10007 26 8% Treasury 2012 07-Mar-12 10007 26 8% Treasury 2013 27-Sep-13 6100 305 8% Treasury 2015 07-Mar-25 5250 35 8% Treasury 2025 07-Jun-22 13360 40 16 16% Treasury 2032 07-Jun-32 13360 40 16 16% Treasury 2032 20-May-03 2700 166 66 2% H. Treasury 2032 20-May-03 2700 166 66 2% H. Treasury 2031 16-Aug-13 4655 8949 17				- 110		
7%% Treasury 2006 07-Dec-06 11700 215 168 7%% Treasury 2007 07-Dec-07 11000 152 132 7%% Treasury 2008-2012 10-Sep-08 1000 - 157 7%% Treasury 2008-2012 10-Sep-08 1000 - 157 9% Treasury 2008 13-Oct-08 5441 - 0 9% Treasury 2009 07-Dec-09 8827 23 242 8% Treasury 2010 25-Nov-10 4750 - 85 9% Treasury 2015 27-Amasury 2015 27-Amasury 2015 364 9% Treasury 2015 07-Dec-15 7288 450 83 9% Treasury 2015 07-Dec-15 7288 450 83 9% Treasury 2021 07-Jun-21 16600 300 105 9% Treasury 2022 07-Dec-28 11512 132 65 9% Treasury 2023 07-Dec-28 11512 132 65 9% Treasury 2020 07-Un-32 13800 40 2 21% LL Treasury 2003 20-May-03 2700 5934 163 4				110		
8/% Treasury 2007 16-Jul-07 4530 - 254 5% Treasury 2007 07-Dec-07 11000 152 132 5% Treasury 2008 13-Oct-08 5441 - 0 5% Treasury 2010 25-Nov-10 4750 - 269 9% Conversion 2011 12-Jul-11 5273 - 82 7% Treasury 2012 07-Mar-12 10979 - 26 9% Conversion 2011 12-Jul-11 5273 - 82 1% Treasury 2012 07-Mar-12 10979 - 26 1% Treasury 2013 27-Sep-13 6100 - 305 1% Treasury 2015 07-Dec-17 7260 450 83 16 Transary 2015 07-Jun-21 16500 300 105 5% Treasury 2021 07-Jun-22 13580 40 2 16 Adv% Treasury 2022 07-Jun-32 13580 40 2 22% H-Treasury 203 20-May-03 2700 5934 163 22% H-Treasury 2				-		
7%% Treasury 2007 07-Dec-07 11000 152 132 9% Treasury 2008 13-Oct-08 5441 - 0 9% Treasury 2009 07-Dec-09 8827 23 242 6%% Treasury 2010 25-Nov-10 4750 - 269 9% Treasury 2012 26-Jan-12 800 - 334 9% Treasury 2013 27-Sep-13 6100 - 305 9% Treasury 2013 27-Sep-13 6100 - 305 9% Treasury 2013 27-Sep-13 6100 - 305 9% Treasury 2012 07-Mar-12 16600 300 105 9% Treasury 2013 07-Dec-28 11512 132 62 10% Treasury 2020 07-Aur-21 16600 300 105 9% Treasury 2020 07-Aur-32 13380 40 2 106x-Tinked gilts Redemption date Amount In issue Nominal Including MONILO* 14% Treasury 2004 21-Oct-04 1700 5936 169 2 2%M Treasury 2005 20-May-09 2625 5769 <				215		
5%% Treasury 2008 10-Sep-08 1000 - 157 5%% Treasury 2009 07-Dec-09 8827 2.3 242 6%% Treasury 2010 25-Nov-10 4750 - 269 6% Treasury 2012 07-Nec-09 8827 2.3 242 6% Treasury 2012 07-Mar-12 10079 - 26 8% Treasury 2012 07-Mar-12 10079 - 26 8% Treasury 2013 27-Sep-13 6100 - 305 8% Treasury 2015 07-Dec-15 7288 4500 8.3 8% Treasury 2025 07-Mar-25 5500 300 115 8% Treasury 2028 07-Jun-32 13580 40 2 Index-linked gilts Redemption date Amount in issue Nominal including MOONLO- 164 436% L1-Treasury 2003 20-May-03 2700 5844 163 27% L1 <treasury 2004<="" td=""> 21-Ocf-04 1300 1660 69 24% L1<treasury 2005<="" td=""> 10-Aur-04 240</treasury></treasury>		16-Jul-07		-		
52% Treasury 2008 10-Sep-08 1000 - 157 5% Treasury 2009 07-Dec-09 8827 2.3 242 6% Treasury 2010 25-Nov-10 4750 - 269 6% Treasury 2012 07-Ner-09 8827 2.3 242 9% Conversion 2011 12-Jul-11 5273 - 82 7% Treasury 2012 07-Mar-12 10979 - 26 8% Treasury 2013 27-Sep-13 6100 - 305 8% Treasury 2015 07-Dec-17 7288 4500 85 9% Treasury 2025 07-Mar-21 75600 300 105 5% Treasury 2025 07-Mar-23 13560 40 2 1 1642 11642 1322 65 4%% Treasury 2028 07-Dec-28 11512 132 65 2%% Treasury 203 20-May-03 2700 5934 66 2%% Treasury 2003 20-May-03 2700 5934 163 2%% Treasury 2004 <	7¼% Treasury 2007	07-Dec-07	11000	152	132	
9% Treasury 2008 13-Oct-08 5441 - 0 5% Treasury 2009 07-Dec-09 8827 23 242 6% Treasury 2010 25-Nov-10 4750 - 269 9% Conversion 2011 12-Jul-11 5273 - 82 7% Treasury 2012 07-Mar-12 10979 - 26 5% Treasury 2013 27-Sep-13 6100 - 305 8% Treasury 2015 07-Dec-15 7288 450 83 8% Treasury 2017 25-Aug-17 7550 - 179 5% Treasury 2017 07-Jul-21 16600 300 105 5% Treasury 2028 07-Dec-28 11512 132 65 17% Treasury 2028 07-Dec-28 11512 132 65 178% Treasury 2028 07-Dec-28 11512 132 65 178% Treasury 2028 07-Dec-28 11512 132 65 14% Treasury 2028 07-Dec-28 11512 132 65 14% Treasury 203 20-May-03 200 5954 163 4% Treasury 203 20-May-03 200 5954 163 14% Treasury 203 20-May-03 200 5954 163 27% L1 Treasury 2003 20-May-09 2625 6789 26 27% L1 Treasury 2013 16-Aug-13 4635 8994 17 27% L1 Treasury 2013 16-Aug-13 4635 8994 17 27% L1 Treasury 2013 22-May-09 2625 789 26 27% L1 Treasury 2013 16-Aug-13 4635 8994 17 27% L1 Treasury 2013 20-May-09 2625 6789 26 27% L1 Treasury 2013 20-May-09 2620 9429 30 27% L1 Treasury 2013 22-Jul-30 2600 3331 0 Undated 11 2 0 Undated 1909 0 0 0 0 0 0 0 0 0 0 0 0 0 0		10-Sep-08	1000	-	157	
6%% Treasury 2019 07-Dec-09 8827 23 242 6%% Treasury 2010 25-Nov-10 4750 - 82 9% Conversion 2011 12-Jul-11 5273 - 82 7%% Treasury 2012 07-Mar-12 10079 - 26 8% Treasury 2013 27-Sep-13 6100 - 305 8% Treasury 2017 25-Aug-17 7550 - 179 8% Treasury 2025 07-Mar-25 5250 - 3 6% Treasury 2028 07-Dec-28 11512 132 65 7%% Treasury 2028 07-Dec-28 11512 132 65 7%% Treasury 2020 07-Jun-32 13580 400 2 Index-linked gits Redemption date Amount in issue Nominal including DMO/NILO* 4/3% Treasury 2003 20-May-03 2700 5934 163 4/3% L. Treasury 2004 21-Oct-04 1300 1660 69 2%% L. Treasury 2005 14-Aug-11 38 75 <td< td=""><td></td><td></td><td></td><td>_</td><td></td></td<>				_		
6%% Treasury 2010 25-Nov-10 4750 - 269 % Conversion 2011 12-UI-11 5273 - 82 % Treasury 2015 26-Jan-12 8000 - 334 % Treasury 2013 27-Sep-13 6100 - 305 8% Treasury 2013 27-Sep-13 6100 - 305 8% Treasury 2017 25-Aug-17 7550 - 179 % Treasury 2021 07-Jun-21 16500 300 105 5% Treasury 2022 07-Dun-21 16500 300 105 5% Treasury 2023 07-Dun-21 16500 40 22 106×Treasury 2023 07-Jun-22 13580 40 2 106×Treasury 2023 07-Jun-32 13580 40 2 106×Treasury 203 20-May-03 2700 5934 163 43% Treasury 203 20-May-03 2700 5934 163 2% H.T Treasury 2006 19-Jul-06 2000 49483 0 2% H.T Treasury 2013 16-Aug-13 4635 8994 17 2% H.T Treasury 2016 26-Jul-16 5971 12664 85 2% H.T Treasury 2015 26-Jul-16 5971 12664 85 2% H.T Treasury 2016 26-Jul-16 5971 12664 85 2% H.T Treasury 2020 16-Apr-20 4175 8711 0 10% Conversion 2002 11-Apr-02 21 72 2% H.T Treasury 203 22-Jul-30 2600 3331 0 Treasury 203 22-Jul-30 2600 3331 0 Treasury 203 22-Jul-30 2600 3331 0 Treasury 203 22-Jul-30 2600 3331 0 10% Conversion 2002 11-Apr-02 21 2 12% Treasury 203 22-Jul-30 2505 22-Jan-03 234 76 11% Treasury 203 22-Jul-30 2505 22-Jan-03 234 76 11% Treasury 2004 18-May-04 20 50 11% Treasury 2005 22-Jan-03 152 50 11% Treasury 2004 18-May-04 20 50 11% Treasury 2005 22-Jan-03 152 50 11% Treasury 2004 15-Nov-03 152 50 11% Treasury 2005 22-Jan-03 234 76 11% Treasury 2004 205 52-Sep-09 393 74 11% Treasury 2004 205 22-Jan-03 152 50 10% Treasury 2005 20-Sep-05 23 3 11% Treasury 2004 205 20-Sep-05 23 41 10% Treasury 2005 20-Sep-05 23 41 10% Treasury 2007 205 20-Sep-05 23 41 10% Treasury 2007 12-Dec-13 57 10% Treasury 2008 26-Mar-04 20 10% Treasury 2009 26-Sep-09 393 104 2% Conversion 2000 15-Nov-06 6 104 10% Treasury 20						
9% Conversion 2011 12.Jul-11 5273				23		
7%% Treasury 2012 26-Jan-12 800 - 334 6% Treasury 2013 27-Sep-13 6100 - 305 8% Treasury 2015 07-Dec-15 7288 450 83 8% Treasury 2017 25-Aug-17 7550 - 179 8% Treasury 2025 07-Mar-25 5250 - 3 6% Treasury 2028 07-Dec-28 11512 132 65 6% Treasury 2028 07-Jun-32 13580 40 2 Index-linked gits Redemption date Amount In Issue Nominal Including Inflation uplith PMO/NILO* 2½% LT Treasury 2003 20-May-03 2700 5934 163 433 0 2½% LT Treasury 2006 19-Jul-66 2000 49833 0 26 25 5769 26 25 5769 26 25% 17 12664 85 25% 17 12664 85 25% 17 12664 85 25% 17 12664 85 25% 10 10 11 10 27% 14 10 14				-		
5% Treasury 2013 27-Mar-12 10979 - 26 5% Treasury 2013 27-Sep-13 6100 - 305 8% Treasury 2015 07-Dec-15 7288 450 83 8% Treasury 2021 07-Jun-21 16500 300 105 5% Treasury 2025 07-Mar-25 5250 - 3 6% Treasury 2023 07-Jun-32 13580 40 2 Index-linked gitts Redemption date Amount in issue Nominal including MONILO* 4/3% IL Treasury 2003 20-Aday-03 200 984 163 4 2/5% IL Treasury 2004 21-Oct-04 1200 984 163 2 2/5% IL Treasury 2009 20-May-09 2625 5769 3 2 2 2 2 2 2 4 2 2 4 3 3 3 3 2 3 3 2 3 3 2 3 3 3 2 4 3 <t< td=""><td></td><td></td><td></td><td>-</td><td></td></t<>				-		
8% Treasury 2013 27-Sep-13 6100 305 8% Treasury 2015 07-Dec-15 7288 450 83 8% Treasury 2027 25-Aug-17 7550 - 179 8% Treasury 2028 07-Dec-28 11612 132 65 10650 1202 07-Jun-22 13580 40 2 106x-Linked gilts Redemption date Amount in issue Nominal including MOO/NILO* 107Jun-32 13580 40 2 106x-Linked gilts Redemption date Amount in issue Nominal including 1660 69 2% LT Treasury 2003 20-May-03 2700 5934 163 4.3% LT Treasury 2004 21-Oct-04 1300 1660 69 2% LT Treasury 2004 21-Oct-04 1300 1660 69 2% LT Treasury 2004 21-Oct-04 1300 1660 69 2% LT Treasury 2009 20-May-09 2625 5769 26 2% LT Treasury 2009 10-Aug-13 4635 8994 17 2% LT Treasury 2013 16-Aug-13 4635 8994 17 2% LT Treasury 2010 16-26-Jul-16 5971 12664 85 2% LT Treasury 2020 16-Apr-20 4175 8711 0 2% LT Treasury 2030 22-Jul-30 2600 3331 0 Undated gilts (non rump) Redemption date Amount in issue MOO/NILO* Holdings 10% Conversion 2002 14-Jul-02 21 10 10% Conversion 2002 14-Jul-02 83 67 1999 0 10% Conversion 2002 14-Jul-02 1 12 10% Conversion 2002 14-Jul-02 2 10% Treasury 2003 07-May-03 152 50 10% Conversion 2002 14-Jul-02 1 10% Conversion 2002 14-Jul-02 1 10% Conversion 2002 14-Jul-02 1 10% Conversion 2002 14-Jul-02 1 10% Conversion 2002 14-Jul-02 5 10% Conversion 2002 14-Jul-02 1 10% Conversion 2002 14-Jul-02 1 10% Conversion 2002 14-Jul-02 1 11% Fireasury 2004 25-Oct-04 95 12% March 2005 21-Nov-03 152 50 13% Grant 2005 21-Nov-03 152 50 13% Grant 2005 21-Nov-03 152 50 13% Grant 2005 21-Nov-03 152 50 14/// 14/// 14/// 15 12% Kortesaury 2004 205-Oct-04 30 14/// 15 15///	7¾% Treasury 2012-2015	26-Jan-12		-		
8% Treasury 2013 27-Sep-13 6100 305 8% Treasury 2015 07-Dec-15 7288 450 83 8% Treasury 2027 25-Aug-17 7550 - 179 8% Treasury 2028 07-Dec-28 11612 132 65 10650 1202 07-Jun-22 13580 40 2 106x-Linked gilts Redemption date Amount in issue Nominal including MOO/NILO* 107Jun-32 13580 40 2 106x-Linked gilts Redemption date Amount in issue Nominal including 1660 69 2% LT Treasury 2003 20-May-03 2700 5934 163 4.3% LT Treasury 2004 21-Oct-04 1300 1660 69 2% LT Treasury 2004 21-Oct-04 1300 1660 69 2% LT Treasury 2004 21-Oct-04 1300 1660 69 2% LT Treasury 2009 20-May-09 2625 5769 26 2% LT Treasury 2009 10-Aug-13 4635 8994 17 2% LT Treasury 2013 16-Aug-13 4635 8994 17 2% LT Treasury 2010 16-26-Jul-16 5971 12664 85 2% LT Treasury 2020 16-Apr-20 4175 8711 0 2% LT Treasury 2030 22-Jul-30 2600 3331 0 Undated gilts (non rump) Redemption date Amount in issue MOO/NILO* Holdings 10% Conversion 2002 14-Jul-02 21 10 10% Conversion 2002 14-Jul-02 83 67 1999 0 10% Conversion 2002 14-Jul-02 1 12 10% Conversion 2002 14-Jul-02 2 10% Treasury 2003 07-May-03 152 50 10% Conversion 2002 14-Jul-02 1 10% Conversion 2002 14-Jul-02 1 10% Conversion 2002 14-Jul-02 1 10% Conversion 2002 14-Jul-02 1 10% Conversion 2002 14-Jul-02 5 10% Conversion 2002 14-Jul-02 1 10% Conversion 2002 14-Jul-02 1 10% Conversion 2002 14-Jul-02 1 11% Fireasury 2004 25-Oct-04 95 12% March 2005 21-Nov-03 152 50 13% Grant 2005 21-Nov-03 152 50 13% Grant 2005 21-Nov-03 152 50 13% Grant 2005 21-Nov-03 152 50 14/// 14/// 14/// 15 12% Kortesaury 2004 205-Oct-04 30 14/// 15 15///	5% Treasury 2012	07-Mar-12	10979	-	26	
8% Treasury 2015 07-Dec-15 7288 450 83 8%% Treasury 2017 25-Aug-17 7550 - 179 8% Treasury 2025 07-Mar-25 5250 - 3 6% Treasury 2028 07-Dec-28 11512 132 65 11512 132 65 11612 132 700 16 11612 160 169 11610 16				_		
8% Treasury 2017 25-Aug-17 7550 - 179 8% Treasury 2021 07-Jun-21 16500 300 105 5% Treasury 2028 07-Dec-28 11512 132 65 4%% Treasury 2032 07-Jun-32 13580 40 2 1ndex-linked gits Redemption date Amount in issue Indiation uptiff inflation uptiff Holdings 2%% I-L Treasury 2003 20-May-03 2700 5984 163 4 38% I-L Treasury 2004 21-Oct-04 1300 1666 69 2% I-L Treasury 2004 21-Oct-04 1300 1666 69 2% I-L Treasury 2006 19-Jul-06 2000 4993 0 2% I-L Treasury 2009 20-May-09 2625 5766 26 2% I-L Treasury 2013 16-Aug-13 4635 8994 17 2% I-L Treasury 2013 16-Aug-13 4635 8994 17 2% I-L Treasury 2010 12-Aug-11 28475 8994 17 2% I-L Treasury 2010 22-Jul-30 2600 3331 0 Undated gits (non rump) Redemption date Amount in issue DMO/NILO* Holdings 2% Var and Undated 471 0 Undated 1909 0 0 Undated 1909 0 0 MO/NILO* Holdings 10% Conversion 2002 11-Ap-02 21 2 2% Exchequer 2003 0 11-Ap-02 53 4 10% I-L Treasury 2003 0 21-Jul-30 152 2 % Treasury 2003 12-Jul-30 2600 3331 0 Undated gits (non rump) Redemption date Amount in issue DMO/NILO* Holdings 10% Conversion 2002 11-Ap-02 1 10% Conversion 2002 11-Ap-02 53 11-2 5 3% Conversion 2002 12-Jul-30 152 5 2 3% Exchequer 2003 07-May-03 11 10% Conversion 2002 12-Jul-30 152 5 3 3 3 4 10% Exchequer 2005 22-Jul-30 152 5 3 3 3 4 10% Exchequer 2005 20-Sep-05 23 4 14 3 3 3 3 3 3 4 10 2 10% Treasury 2004 18-May-04 20 10% Conversion 2005 12-Nov-03 152 5 3 3 3 3 4 10% Exchequer 2005 20-Sep-05 23 4 14 3 3 3 4 16 3 3 4 17 2 3 3 4 16 3 3 4 16 3 3 4 16 3 3 4 4 3 3 4 4 3 3 4 4 3 4 4 3 4 4 4 3 4 4 4 4 4 4 4 4 4 4 4 4 4				450		
8% Treasury 2021 07-Un-21 16500 300 105 % Treasury 2025 07-Mar-25 5250 3 6% Treasury 2032 07-Dec-28 11512 132 65 11512 132 65 11512 132 65 1152 1328 040 2 1042-Linked gilts Redemption date Amount in issue Nominal including Holdings 2%% L1 Treasury 2003 20-May-03 2700 5934 163 43% L1 Treasury 2006 19-U-06 2000 4983 0 2% L1 Treasury 2006 19-U-06 2000 4983 0 2% L1 Treasury 2011 23-Aug-11 3375 8997 3 2%% L1 Treasury 2016 26-U-16 5971 12664 85 2%% L1 Treasury 2016 26-U-16 5971 12664 85 2%% L1 Treasury 2016 26-U-16 5971 12664 85 2%% L1 Treasury 2016 26-U-16 5971 100 2%% L1 Treasury 2016 26-U-16 5971 100 2%% L1 Treasury 2024 17-U-24 5320 9429 30 41/8% L1 Treasury 2024 17-U-24 5320 9429 30 Undated gilts (non rump) Redemption date 471 0 0 3%% War Undated 471 0 1% Conversion 2002 11-Apr-02 21 12 2%% Treasury 2003 02-U-03 1152 2 2%% Treasury 2003 10-May-09 2600 3331 0 Undated gilts (non rump) Redemption date 471 3%% War Undated 471 0 1% Conversion 2002 11-Apr-02 2 2 2 2 2 2 2 2 2 2 2 2 2 2 2				700		
5% Treasury 2025 07-Mar-25 5250 - 3 6% Treasury 2032 07-Jun-32 11512 132 65 4%% Treasury 2032 07-Jun-32 13580 40 2 Index-linked gilts Redemption date Amount in issue Nominal including Inflation uplift DMO/NILO* Holdings 2½% I-L Treasury 2003 20-May-03 2700 5934 163 4.3% I-L Treasury 2004 21-Oct-04 1300 1660 69 2½% I-L Treasury 2005 19-Jul-06 2000 4983 0 2½% I-L Treasury 2006 19-Jul-06 2000 4983 0 2½% I-L Treasury 2013 16-Aug-13 4635 8997 3 2½% I-L Treasury 2016 16-Aug-13 4635 8914 17 2½% I-L Treasury 2020 16-Apr-20 4175 8711 0 2½% I-L Treasury 2020 22-Jul-30 2000 3331 0 Undated gilts (non rump) Redemption date Amount in issue DMO/NILO* Holdings 11-Apr-02				-		
6% Treasury 2028 07-Dec-28 11512 132 65 1/4% Treasury 2032 07-Jun-32 13580 40 2 Index-linked gilts Redemption date Amount in issue Noninal including inflation uplift DMO/NILO* Holdings 2%% I-L Treasury 2003 20-May-03 2700 5934 163 438% I-L Treasury 2006 19-Jul-06 2000 4983 0 2% I-L Treasury 2011 23-Aug-11 3875 8997 3 2% I-L Treasury 2016 26-Jul-16 5971 12664 85 2% I-L Treasury 2016 26-Jul-16 5971 12664 85 2% I-L Treasury 2024 17-Jul-24 5220 9429 30 1418% I-L Treasury 2023 22-Jul-30 2600 3331 0 Undated gilts (non rump) Redemption date Amount in issue DMO/NILO* Holdings 2%% Treasury Undated 1109 0 0 11% Treasury 2002 11-Apr-02 21 12 2 9% Exchequer 2002 19-Nov-02 <td>,</td> <td></td> <td></td> <td>300</td> <td></td>	,			300		
4½% Treasúry 2032 07-Jun-32 13580 40 2 Index-linked gilts Redemption date Amount in issue Nominal including inflation uplit DMO/NILO* Holdings 2½% I-L Treasury 2003 20-May-03 2700 5934 163 4 3/8% I-L Treasury 2004 21-Oct-04 1300 1660 69 2% I-L Treasury 2009 20-May-09 2625 5769 26 2% H-L Treasury 2013 16-Aug-13 4635 8997 3 2% H-L Treasury 2016 26-Jul-16 5971 126644 85 2% H-L Treasury 2020 16-Apr-20 4175 8711 0 2% H-L Treasury 2030 22-Jul-30 2600 3331 0 Undated gilts (non rump) Redemption date Amount in issue DMO/NILO* 2% War Undated 471 0 0 10% Conversion 2002 11-Apr-02 2 2 2 2% Konversion 2002 11-Apr-02 2 2 2 9% Exchequer 2002 19-Nov-02 83		07-Mar-25		-		
Index-linked gills Redemption date Amount in issue Nominal including inflation uplift DMO/NILO* Holdings 2%% I-L Treasury 2003 20-May-03 2700 5934 163 38% I-L Treasury 2006 19-Jul-06 2000 4983 0 2%% I-L Treasury 2011 23-Aug-11 3875 8997 3 2%% I-L Treasury 2016 28-Jul-16 5971 12664 85 2%% I-L Treasury 2016 28-Jul-16 5971 12664 85 2%% I-L Treasury 2016 28-Jul-16 5971 12664 85 2%% I-L Treasury 2020 16-Apr-20 4175 8711 0 2%% I-L Treasury 2030 22-Jul-30 2000 3331 0 Undated dr11 0 2%% War Undated 1909 0 0 WO/NILO" Holdings 2%% Conversion 2002 11-Apr-02 21 12 9% Conversion 2002 14-Jun-02 2 2 10% Conversion 2003 0 12 9	6% Treasury 2028	07-Dec-28	11512	132	65	
Index-linked gills Redemption date Amount in issue Nominal including inflation uplift DMO/NILO* Holdings 2%% I-L Treasury 2003 20-May-03 2700 5934 163 38% I-L Treasury 2006 19-Jul-06 2000 4983 0 2%% I-L Treasury 2011 23-Aug-11 3875 8997 3 2%% I-L Treasury 2016 28-Jul-16 5971 12664 85 2%% I-L Treasury 2016 28-Jul-16 5971 12664 85 2%% I-L Treasury 2016 28-Jul-16 5971 12664 85 2%% I-L Treasury 2020 16-Apr-20 4175 8711 0 2%% I-L Treasury 2030 22-Jul-30 2000 3331 0 Undated dr11 0 2%% War Undated 1909 0 0 WO/NILO" Holdings 2%% Conversion 2002 11-Apr-02 21 12 9% Conversion 2002 14-Jun-02 2 2 10% Conversion 2003 0 12 9	4¼% Treasury 2032	07-Jun-32	13580	40		
Unitation uplift Holdings 2½% I-L Treasury 2003 20-May-03 2700 5934 163 3/8% I-L Treasury 2004 21-Oct-04 1300 1660 69 2% I-L Treasury 2006 19-Jul-06 20000 4983 0 2% I-L Treasury 2011 23-Aug-11 3875 8997 3 2% I-L Treasury 2011 23-Aug-11 3875 8994 17 2% I-L Treasury 2016 26-Jul-16 5971 12664 85 2% I-L Treasury 2020 16-Apr-20 4175 8711 0 2%% I-L Treasury 2024 17-Jul-24 5320 9429 30 4 1/8% I-L Treasury 2030 22-Jul-30 2600 3331 0 Undated 471 0 3/2% War Undated 471 0 0 Work Conversion 2002 11-Apr-02 21 12 9/% Conversion 2002 14-Jul-02 2 2 2 9/% Conversion 2002 19-Nov-02 83 67 111/Wr <	.,, <u>.</u> , <u></u>					
Unitation uplift Holdings 2½% I-L Treasury 2003 20-May-03 2700 5934 163 3/8% I-L Treasury 2004 21-Oct-04 1300 1660 69 2% I-L Treasury 2006 19-Jul-06 20000 4983 0 2% I-L Treasury 2011 23-Aug-11 3875 8997 3 2% I-L Treasury 2011 23-Aug-11 3875 8994 17 2% I-L Treasury 2016 26-Jul-16 5971 12664 85 2% I-L Treasury 2020 16-Apr-20 4175 8711 0 2%% I-L Treasury 2024 17-Jul-24 5320 9429 30 4 1/8% I-L Treasury 2030 22-Jul-30 2600 3331 0 Undated 471 0 3/2% War Undated 471 0 0 Work Conversion 2002 11-Apr-02 21 12 9/% Conversion 2002 14-Jul-02 2 2 2 9/% Conversion 2002 19-Nov-02 83 67 111/Wr <	Index-linked ailts	Redemption date	Amount in issue	Nominal including		
2½% I-L Treasury 2003 20-May-03 2700 5934 163 438% I-L Treasury 2004 21-Oct-04 1300 1660 69 2% I-L Treasury 2006 19-Jul-06 2000 4983 0 2% I-L Treasury 2009 20-May-09 2625 5769 26 2% I-L Treasury 2011 23-Aug-11 3875 8997 3 2% I-L Treasury 2013 16-Aug-13 4635 8994 17 2% I-L Treasury 2016 26-Jul-16 5971 12664 85 2% I-L Treasury 2016 26-Jul-16 5971 12664 85 2% I-L Treasury 2020 16-Apr-20 4175 8711 0 2% I-L Treasury 2030 22-Jul-30 2600 3331 0 Undated difts (non rump) Redemption date Amount in issue DMO/NILO* Holdings 0 3331 0 0 0 View Treasury 2002 11-Apr-02 21 12 9% Conversion 2002 14-Jun-02 2 2 2 9% Conversion 2003 07-May-03 11 9	index-inited gits	Redelliption date	Amount in issue			
4 3/8% I-L Treasury 2004 21-Oci 04 1300 1660 69 2% I-L Treasury 2006 19-Jul-06 2000 4983 0 2% I-L Treasury 2011 23-Aug-11 3875 8997 3 2% I-L Treasury 2013 16-Aug-13 4635 8994 17 2%% I-L Treasury 2016 26-Jul-16 5971 12664 85 2%% I-L Treasury 2020 16-Apr-20 4175 8711 0 2%% I-L Treasury 2030 22-Jul-30 2600 3331 0 Undated gilts (non rump) Redemption date Amount in issue MMONILO* 7 4/1% I-Treasury 2030 22-Jul-30 2600 3331 0 Undated 471 0 3%% War Undated 471 0 12 9% Exchequer 2002 11-Apr-02 21 12 9 9% Conversion 2002 14-Jun-02 2 2 2 9% Conversion 2002 19-Nov-02 83 67 11/4% 76	21/0/ 11 Traceury 2002	20 May 02	2700			
2% I-L Treasury 2006 19-Jul-06 2000 4983 0 2½% I-L Treasury 2009 20-May-09 2625 5769 26 2½% I-L Treasury 2011 23-Aug-11 3875 8997 3 2½% I-L Treasury 2013 16-Aug-13 46355 8994 17 2½% I-L Treasury 2016 26-Jul-16 5971 12664 85 2½% I-L Treasury 2020 16-Apr-20 4175 8711 0 2½% I-L Treasury 2030 22-Jul-30 2600 3331 0 Undated 471 0 3½% War Undated 1909 0 Undated 471 0 OMO/NILO* Holdings 10% Conversion 2002 11-Apr-02 2 2 2 9% Exchequer 2002 19-Nov-02 83 67 11/¼% Treasury 2003-2007 22-Jan-03 234 76 9% Conversion 2003 07-May-03 11 9 12 9 9% Conversion 2004 28-Nov-03 152 <td></td> <td>, , , , , , , , , , , , , , , , , , ,</td> <td></td> <td></td> <td></td>		, , , , , , , , , , , , , , , , , , ,				
2½% I-L Treasury 2009 20-May-09 2625 5769 26 2½% I-L Treasury 2011 23-Aug-11 3875 8997 3 2½% I-L Treasury 2013 16-Aug-13 4635 8994 17 2½% I-L Treasury 2016 26-Jul-16 59711 12664 85 2½% I-L Treasury 2020 16-Apr-20 4175 8711 0 2½% I-L Treasury 2024 17-Jul-24 5320 9429 30 2½% I-L Treasury 2030 22-Jul-30 2600 3331 0 Undated gilts (non rump) Redemption date Amount in issue DMO/NILO* 2½% Treasury Undated 471 0 0 3½% War Undated 1909 0 0 Ware DMO/NILO* PW% Conversion 2002 11-Apr-02 2 2 2 9% Exchequer 2002 19-Nov-02 83 67 11/1% 9 11% Treasury 2004 19-Nov-02 83 67 11/3 9 12%% Conversion 2003 07-May-03 11 9 9 12/3%						
2½% I-L Treasury 2011 23-Aug-11 3875 8997 3 2½% I-L Treasury 2013 16-Aug-13 4635 8994 17 2½% I-L Treasury 2016 26-Jul-16 5971 12664 85 2½% I-L Treasury 2020 16-Apr-20 4175 8711 0 2½% I-L Treasury 2020 16-Apr-20 4175 8711 0 2½% I-L Treasury 2030 22-Jul-30 2600 3331 0 Undated Mathematical Amount in issue DMO/NILO* 1/1% Treasury Undated 471 0 3½% War Undated 471 0 3½% War Undated 1909 0 MOVNILO* 10% Conversion 2002 11-Apr-02 2 2 9% Exchequer 2002 19-Nov-02 83 67 11¼% Treasury 2003-2007 22-Jan-03 234 76 9% Exchequer 2002 11-Nov-02 83 67 11¼% Treasury 2004-2008 26-Mar-04 95 22 11% Treasur						
2½% I-L Treasury 2013 16-Auğ-13 4635 8994 17 2½% I-L Treasury 2016 26-Jul-16 5971 12664 85 2½% I-L Treasury 2020 16-Apr-20 4175 8711 0 2½% I-L Treasury 2020 12-Jul-24 5320 9429 30 Undated gilts (non rump) Redemption date Amount in issue DMO/NILO* V% Treasury Undated 471 0 3½% War Undated 1909 0 DMO/NILO* Holdings 0 10% Conversion 2002 11-Apr-02 21 12 9½% Conversion 2002 14-Jun-02 2 2 10% Conversion 2002 19-Nov-02 83 67 11%% Treasury 2003-2007 22-Jan-03 234 76 9½% Conversion 2003 07-May-03 11 9 12%% Treasury 2004-2008 26-Mar-04 95 22 13%% Treasury 2004-2008 26-Mar-04 95 22 11%% Treasury 2004 25-Oct-04	21⁄2% I-L Treasury 2009	20-May-09	2625	5769	26	
2½% I-L Treasury 2013 16-Auğ-13 4635 8994 17 2½% I-L Treasury 2016 26-Jul-16 5971 12664 85 2½% I-L Treasury 2020 16-Apr-20 4175 8711 0 2½% I-L Treasury 2024 17-Jul-24 5320 9429 30 Undated gilts (non rump) Redemption date Amount in issue DMO/NILO* Holdings 22-Jul-30 2600 3331 0 Undated gilts (non rump) Redemption date Amount in issue DMO/NILO* 10% Conversion 2002 11-Apr-02 21 0 0 10% Conversion 2002 11-Apr-02 2 12 9% Conversion 2002 14-Jun-02 2 2 2 10% Conversion 2003 07-May-03 11 9 9 11% Treasury 2003-2007 22-Jan-03 234 76 9% Conversion 2003 07-May-03 152 50 13½% Treasury 2004-2008 26-Mar-04 95 22 13½% Treasury 2004 25-O	21/2% I-L Treasury 2011	23-Aug-11	3875	8997	3	
2½% I-L Treasury 2016 26-Jul-16 5971 12664 85 2½% I-L Treasury 2020 16-Apr-20 4175 8711 0 2½% I-L Treasury 2030 22-Jul-30 2600 3331 0 Undated gilts (non rump) Redemption date Amount in issue DMO/NILO* 1/% I-L Treasury Undated 471 0 0 2½% I-L Treasury Undated 471 0 0 Undated 471 0 3½% War Undated 1909 0 MOO/NILO* Holdings 11-Apr-02 2 1 9% Conversion 2002 11-Apr-02 2 2 9% Exchequer 2002 19-Nov-02 83 67 11% Treasury 2003-2007 22-Jan-03 234 76 9% Conversion 2003 07-May-03 11 9 12% Treasury 2003-2005 21-Nov-03 152 50 13½% Treasury 2004 26-Mar-04 95 50 13½% Treasury 2004		16-Aug-13	4635	8994	17	
2%% I-L Treasury 2020 16-Apr-20 4175 8711 0 2%% I-L Treasury 2024 17-Jul-24 5320 9429 30 Undated gilts (non rump) Redemption date Amount in issue DMO/NILO* W/% Treasury Undated 471 0 3½% War Undated 471 0 War Undated 471 0 10% Conversion 2002 11-Apr-02 21 12 9%% Conversion 2002 14-Jun-02 2 2 9% Exchequer 2002 19-Nov-02 83 67 11% Treasury 2003-2007 22-Jan-03 234 76 9%% Conversion 2003 07-May-03 152 50 13½% Treasury 2003-2005 21-Nov-03 152 50 13½% Treasury 2004 18-May-04 20 5 9%% Conversion 2004 25-Oct-04 307 104 10% Treasury 2004 15-Nov-06 6 3 10% Treasury 2004 15-Nov-06 6 3 9%% Conversion 2						
2½% I-L Treasury 2024 17-Jul-24 5320 9429 30 4 1/8% I-L Treasury 2030 22-Jul-30 2600 3331 0 Undated gilts (non rump) Redemption date Amount in issue DMO/NILO* 10/01/01/02 41/1 0 0 2½% Treasury Undated 471 0 3½% War Undated 471 0 10% Conversion 2002 11-Apr-02 21 12 9½% Conversion 2002 14-Jun-02 2 2 9% Exchequer 2002 19-Nov-02 83 67 111/% Treasury 2003-2007 22-Ju-03 234 9 12%% Treasury 2003-2007 22-Ju-03 152 50 13% Treasury 2003-2005 21-Nov-03 152 50 13%% Treasury 2004 18-May-04 20 5 9%% Conversion 2004 18-May-04 20 5 9%% Conversion 2006 15-Nov-06 6 3 9% Treasury 2012 06-Aug-12 403 74 9%% Tre						
4 1/8% I-L Treasury 2030 22-Jul-30 2600 3331 0 Undated gilts (non rump) Redemption date Amount in issue DMO/NILO* Holdings 2½% Treasury Undated 471 0 3½% War Undated 1909 0 Rump gilts Redemption date Amount in issue DMO/NILO* Holdings 10% Conversion 2002 11-Apr-02 21 12 9% Conversion 2002 14-Jun-02 2 2 9% Exchequer 2002 19-Nov-02 83 67 11%% Treasury 2003-2007 22-Jan-03 234 76 9%% Conversion 2003 07-May-03 11 9 12%% Treasury 2003-2005 21-Nov-03 152 50 13% Treasury 2004-2008 26-Mar-04 95 22 10% Treasury 2004 18-May-04 20 5 9%% Conversion 2006 15-Nov-06 6 3 10% Treasury 2004 18-May-04 20 5 9%% Conversion 2006 15-Nov-06 6 3 <tr< td=""><td></td><td>•</td><td></td><td></td><td></td></tr<>		•				
Undated gilts (non rump) Redemption date Amount in issue DMO/NILO* Holdings 2½% Treasury Undated 471 0 3½% War Undated 1909 0 Rump gilts Redemption date Amount in issue DMO/NILO* Holdings 10% Conversion 2002 11-Apr-02 21 12 9% Exchequer 2002 19-Nov-02 83 67 11%% Treasury 2003-2007 22-Jan-03 234 76 9% Exchequer 2002 19-Nov-02 83 50 9% Exchequer 2003-2007 22-Jan-03 234 76 9% Conversion 2003 07-May-03 11 9 12%% Treasury 2003-2005 21-Nov-03 152 50 13%% Treasury 2004-2008 26-Mar-04 95 22 10% Conversion 2004 25-Oct-04 307 104 10% Conversion 2004 25-Sep-05 23 14 9% Treasury 2012 06-Aug-12 403 115 12% Treasury 2012 06-Aug-12 403 115 <t< td=""><td></td><td></td><td></td><td></td><td></td></t<>						
Product of the second	4 1/8% I-L Treasury 2030	22-Jul-30	2600	3331	0	
2½% Treasury Undated 471 0 3½% War Undated 1909 0 Rump gilts Redemption date Amount in issue DMO/NILO* Holdings 10% Conversion 2002 11-Apr-02 21 12 9½% Conversion 2002 14-Jun-02 2 2 9% Exchequer 2002 19-Nov-02 83 67 11½% Treasury 2003-2007 22-Jan-03 234 76 9%% Conversion 2003 07-May-03 11 9 12½% Treasury 2003-2005 21-Nov-03 152 50 13½% Treasury 2004-2008 26-Mar-04 95 22 10% Treasury 2004 18-May-04 20 5 9½% Conversion 2004 25-Oct-04 307 104 10% Treasury 2009 25-Sep-05 23 14 9% Treasury 2012 06-Aug-12 403 115 12% Kachequer 2013-2017 12-Dec-13 57 2 2% Kachequer 2013-2017 12-Dec-13 57 2 2% Kachequer 2013-2017	Undated gilts (non rump)	Redemption date	Amount in issue			
3½% War Undated 1909 0 Rump gilts Redemption date Amount in issue DMO/NILO* Holdings 10% Conversion 2002 11-Apr-02 21 12 9%% Conversion 2002 14-Jun-02 2 2 9% Exchequer 2002 19-Nov-02 83 67 11%% Treasury 2003-2007 22-Jan-03 234 76 9%% Conversion 2003 07-May-03 11 9 12½% Treasury 2003-2005 21-Nov-03 152 50 13½% Treasury 2004-2008 26-Mar-04 95 22 10% Treasury 2004-2008 26-Sep-05 23 14 10% Conversion 2004 25-Oct-04 307 104 10½% Exchequer 2005 20-Sep-05 23 14 9% Conversion 2006 15-Nov-06 6 3 3 9% Treasury 2012 06-Aug-12 403 115 15 12% Exchequer 2013-2017 12-Dec-13 57 2 2 12% Karhequer 2013-2017 12-Dec-13 57 2	21/% Treasury	Undated	171			
Rump gilts Redemption date Amount in issue DMO/NILO* Holdings 10% Conversion 2002 11-Apr-02 21 12 9% Exchequer 2002 14-Jun-02 2 2 9% Exchequer 2002 19-Nov-02 83 67 11%% Treasury 2003-2007 22-Jan-03 234 76 9% Konversion 2003 07-May-03 11 9 12%% Treasury 2003-2005 21-Nov-03 152 50 13%% Treasury 2004-2008 26-Mar-04 95 22 10% Treasury 2004 18-May-04 20 5 9½% Conversion 2004 25-Oct-04 307 104 10% Treasury 2009 25-Sep-09 393 74 9%% Conversion 2006 15-Nov-06 6 3 8% Treasury 2012 06-Aug-12 403 115 12% Annuities Undated 3 0 3% Treasury 2012 06-Aug-12 403 115 12% Conversion Undated 3 0 3% Treasury Undated						
Holdings 10% Conversion 2002 11-Apr-02 21 12 9% Conversion 2002 14-Jun-02 2 2 9% Exchequer 2002 19-Nov-02 83 67 11%% Treasury 2003-2007 22-Jan-03 234 76 9% Konversion 2003 07-May-03 11 9 12%% Treasury 2003-2005 21-Nov-03 152 50 13%% Treasury 2004-2008 26-Mar-04 95 22 10% Treasury 2004 18-May-04 20 5 9%% Conversion 2004 18-May-04 20 5 9% Conversion 2004 25-Oct-04 307 104 10½% Exchequer 2005 20-Sep-05 23 14 9%% Conversion 2006 15-Nov-06 6 3 8% Treasury 2012 06-Aug-12 403 115 12% Exchequer 2013-2017 12-Dec-13 57 2 2½% Annuities Undated 3 0 0 3% Treasury Undated 53 6 3	3½% War	Undated	1909		0	
Holdings 10% Conversion 2002 11-Apr-02 21 12 9½% Conversion 2002 14-Jun-02 2 2 9% Exchequer 2002 19-Nov-02 83 67 11¾% Treasury 2003-2007 22-Jan-03 234 76 9¼% Conversion 2003 07-May-03 11 9 12½% Treasury 2003-2005 21-Nov-03 152 50 13½% Treasury 2004-2008 26-Mar-04 95 22 9% Exchequer 2004 18-May-04 20 5 9½% Conversion 2004 25-Oct-04 307 104 10½ Exchequer 2005 20-Sep-05 23 14 9½% Conversion 2006 15-Nov-06 6 3 8% Treasury 2009 25-Sep-09 393 74 9% Treasury 2012 06-Aug-12 403 115 12% Exchequer 2013-2017 12-Dec-13 57 2 2½% Annuities Undated 3 0 0 3½% Consolidated Undated 53 6 3	Rump gilts	Redemption date	Amount in issue		DMO/NILO*	
10% Conversion 2002 11-Apr-02 21 12 9½% Conversion 2002 14-Jun-02 2 2 9% Exchequer 2002 19-Nov-02 83 67 11¼% Treasury 2003-2007 22-Jan-03 234 76 9¼% Conversion 2003 07-May-03 11 9 9¼% Conversion 2003 07-May-03 152 50 13½% Treasury 2003-2005 21-Nov-03 152 50 13½% Treasury 2004-2008 26-Mar-04 95 22 10% Treasury 2004 18-May-04 20 5 9½% Conversion 2004 25-Oct-04 307 104 10½% Exchequer 2005 20-Sep-05 23 14 9¼% Conversion 2006 15-Nov-06 6 3 9¼% Conversion 2006 15-Nov-06 6 3 9¼ Treasury 2012 06-Aug-12 403 115 12% Exchequer 2013-2017 12-Dec-13 57 2 12% W Annuities Undated 3 6 3½% Conversion Undated 53 6 3½% Consolidated Undated 275		•			Holdings	
9½% Conversion 2002 14-Jun-02 2 2 9% Exchequer 2002 19-Nov-02 83 67 11¾% Treasury 2003-2007 22-Jan-03 234 76 9¾% Conversion 2003 07-May-03 11 9 1½% Treasury 2003-2005 21-Nov-03 152 50 1½% Treasury 2004-2008 26-Mar-04 95 22 10% Treasury 2004 18-May-04 20 5 9½% Conversion 2004 25-Oct-04 307 104 10½% Exchequer 2005 20-Sep-05 23 14 9¼% Conversion 2006 15-Nov-06 6 3 8% Treasury 2012 06-Aug-12 403 115 12% Exchequer 2013-2017 12-Dec-13 57 2 9% Treasury 2012 06-Aug-12 403 115 12% Exchequer 2013-2017 12-Dec-13 57 2 12% Konversion Undated 3 6 3% Treasury Undated 53 6 3% Treasury Undated 53 6 3½% Conversion Undated 96 73	10% Conversion 2002	11-Apr-02	21			
9% Exchequer 2002 19-Nov-02 83 67 11¼% Treasury 2003-2007 22-Jan-03 234 76 9%% Conversion 2003 07-May-03 11 9 12½% Treasury 2003-2005 21-Nov-03 152 50 13½% Treasury 2004-2008 26-Mar-04 95 22 10% Treasury 2004 18-May-04 20 5 9½% Conversion 2004 25-Oct-04 307 104 10½% Exchequer 2005 20-Sep-05 23 14 9¼% Conversion 2006 15-Nov-06 6 3 8% Treasury 2009 25-Sep-09 393 74 9% Treasury 2012 06-Aug-12 403 115 12½% Exchequer 2013-2017 12-Dec-13 57 2 12½% Annuities Undated 3 0 3% Treasury Undated 53 6 3½% Conversion Undated 96 73 2½% Consolidated Undated 275 46 2¼% Annuities Undated 1 0						
11¾% Treasury 2003-200722-Jan-03234769¾% Conversion 200307-May-0311912½% Treasury 2003-200521-Nov-031525013½% Treasury 2004-200826-Mar-04952210% Treasury 200418-May-042059½% Conversion 200425-Oct-0430710410½% Exchequer 200520-Sep-0523149¾% Conversion 200615-Nov-06638% Treasury 200925-Sep-09393749% Treasury 201206-Aug-1240311512% Exchequer 2013-201712-Dec-135722½% ConversionUndated303% TreasuryUndated5363½% ConversionUndated96732½% ConsolidatedUndated275462¼% AnnuitiesUndated10						
9¾% Conversion 200307-May-0311912½% Treasury 2003-200521-Nov-031525013½% Treasury 2004-200826-Mar-04952210% Treasury 200418-May-042059½% Conversion 200425-Oct-0430710410½% Exchequer 200520-Sep-0523149¾% Conversion 200615-Nov-06638% Treasury 200925-Sep-09393749% Treasury 201206-Aug-1240311512% Exchequer 2013-201712-Dec-135722½% AnnuitiesUndated5363½% ConversionUndated5363½% ConversionUndated96732½% ConsolidatedUndated275462¼% AnnuitiesUndated10						
12½% Treasury 2003-200521-Nov-031525013½% Treasury 2004-200826-Mar-04952210% Treasury 200418-May-042059½% Conversion 200425-Oct-0430710410½% Exchequer 200520-Sep-0523149¼% Conversion 200615-Nov-06638% Treasury 200925-Sep-09393749% Treasury 201206-Aug-1240311512% Exchequer 2013-201712-Dec-135722½% AnnuitiesUndated303% TreasuryUndated96732½% ConversionUndated96732½% ConsolidatedUndated10						
13½% Treasury 2004-200826-Mar-04952210% Treasury 200418-May-042059½% Conversion 200425-Oct-0430710410½% Exchequer 200520-Sep-0523149¼% Conversion 200615-Nov-06638% Treasury 200925-Sep-09393749% Treasury 201206-Aug-1240311512% Exchequer 2013-201712-Dec-135722½% AnnuitiesUndated303% TreasuryUndated5363½% ConversionUndated96732½% ConsolidatedUndated275462¼% AnnuitiesUndated10		•				
13½% Treasury 2004-200826-Mar-04952210% Treasury 200418-May-042059½% Conversion 200425-Oct-0430710410½% Exchequer 200520-Sep-0523149¼% Conversion 200615-Nov-06638% Treasury 200925-Sep-09393749% Treasury 201206-Aug-1240311512% Exchequer 2013-201712-Dec-135722½% AnnuitiesUndated303% TreasuryUndated5363½% ConversionUndated96732½% ConsolidatedUndated275462¼% AnnuitiesUndated10		21-Nov-03			50	
10% Treasury 2004 18-May-04 20 5 9½% Conversion 2004 25-Oct-04 307 104 10½% Exchequer 2005 20-Sep-05 23 14 9¼% Conversion 2006 15-Nov-06 6 3 8% Treasury 2009 25-Sep-09 393 74 9% Treasury 2012 06-Aug-12 403 115 12% Exchequer 2013-2017 12-Dec-13 57 2 2½% Annuities Undated 3 0 3% Treasury Undated 53 6 3½% Conversion Undated 96 73 2½% Consolidated Undated 96 73 2½% Consolidated Undated 275 46 2¾% Annuities Undated 1 0		26-Mar-04	95		22	
9½% Conversion 2004 25-Oct-04 307 104 10½% Exchequer 2005 20-Sep-05 23 14 9¼% Conversion 2006 15-Nov-06 6 3 8% Treasury 2009 25-Sep-09 393 74 9% Treasury 2012 06-Aug-12 403 115 12% Exchequer 2013-2017 12-Dec-13 57 2 2½% Annuities Undated 3 0 3% Treasury Undated 53 6 3½% Conversion Undated 96 73 2½% Consolidated Undated 275 46 2¾% Annuities Undated 1 0						
10½% Exchequer 2005 20-Sep-05 23 14 9¼% Conversion 2006 15-Nov-06 6 3 8% Treasury 2009 25-Sep-09 393 74 9% Treasury 2012 06-Aug-12 403 115 12% Exchequer 2013-2017 12-Dec-13 57 2 2½% Annuities Undated 3 0 3% Treasury Undated 53 6 3½% Conversion Undated 96 73 2½% Consolidated Undated 275 46 2¾% Annuities Undated 1 0		25-Oct-04				
9¾% Conversion 2006 15-Nov-06 6 3 8% Treasury 2009 25-Sep-09 393 74 9% Treasury 2012 06-Aug-12 403 115 12% Exchequer 2013-2017 12-Dec-13 57 2 2½% Annuities Undated 3 0 3% Treasury Undated 53 6 3% Treasury Undated 96 73 2½% Conversion Undated 275 46 2¼% Annuities Undated 1 0						
8% Treasury 2009 25-Sep-09 393 74 9% Treasury 2012 06-Aug-12 403 115 12% Exchequer 2013-2017 12-Dec-13 57 2 2½% Annuities Undated 3 0 3% Treasury Undated 53 6 3½% Conversion Undated 96 73 2½% Consolidated Undated 275 46 2¾% Annuities Undated 1 0						
9% Treasury 2012 06-Aug-12 403 115 12% Exchequer 2013-2017 12-Dec-13 57 2 2½% Annuities Undated 3 0 3% Treasury Undated 53 6 3½% Conversion Undated 96 73 2½% Consolidated Undated 275 46 2¾% Annuities Undated 1 0						
12% Exchequer 2013-2017 12-Dec-13 57 2 2½% Annuities Undated 3 0 3% Treasury Undated 53 6 3½% Conversion Undated 96 73 2½% Consolidated Undated 275 46 2¾% Annuities Undated 1 0						
2½% Annuities Undated 3 0 3% Treasury Undated 53 6 3½% Conversion Undated 96 73 2½% Consolidated Undated 275 46 2¾% Annuities Undated 1 0					115	
2½% Annuities Undated 3 0 3% Treasury Undated 53 6 3½% Conversion Undated 96 73 2½% Consolidated Undated 275 46 2¾% Annuities Undated 1 0		12-Dec-13	57		2	
3% Treasury Undated 53 6 3½% Conversion Undated 96 73 2½% Consolidated Undated 275 46 2¾% Annuities Undated 1 0	21/2% Annuities					
3½% Conversion Undated 96 73 2½% Consolidated Undated 275 46 2¾% Annuities Undated 1 0						
2½% Consolidated Undated 275 46 2¾% Annuities Undated 1 0						
2¾% Annuities Undated 1 0						
		Undated	275			
4% Consolidated Undated 358 22	2¾% Annuities	Undated				
	4% Consolidated	Undated	358		22	

It is assumed that double-dated issues currently above par will be called at the first maturity date. * Includes holdings by the National Investments and Loans Office (NILO) and the DMO. Excludes local authority, public corporations and Bank of England holdings.

Calendar for Q1 2002

Date	January	February	March
1		T-bill tender	T-bill tender
2			
3			
4	T-bill tender		
5			
6			
7			
8		T-bill tender	T-bill tender
9			
10			
11	T-bill tender		
12			
13			
14			
15	Announcement of size of 4 ¹ / ₈ % I-L 2030	T-bill tender	T-bill tender
	auction to be held on 24 January Economic Secretary meetings with		
16	GEMMs and end-investors		
17			
18	T-bill tender		GEMM and end-investor consultation
10			meetings to be held at the DMO's office*
19			Announcement of size of 5% 2012 auction to be held on 27 March and consultation
			meetings minutes published*
20			
21			
22		T-bill tender	T-bill tender
23			
24	Auction of 4 1/8% I-L 2030		
25	T-bill tender		
26			
27			Auction of 5% 2012*
28			T-bill tender and publication of Gilt and T-
			bill issuance calendars for April to June 2002
29			
30			
31			

* subject to confirmation following the Chancellor's decisions on the Budgetary timetable

DMO wire services

Information	Reuters/Bridge/ADP	Telerate	Topic	Bloomberg
Index	DMO/INDEX		•	DMO <go></go>
Announcements	DMO/GILTS1 to 7	22550 to 22556	44700 to 44710	DMO1 <go></go>
Shop window general info	DMO/GILTS8	6515	44715	DMO2 <go></go>
Shop window 1	DMO/GILTS9	6516	44716	DMO3 <go></go>
Shop window 2	DMO/GILTS10	6517	44717	DMO4 <go></go>
Shop window 3	DMO/GILTS11	6518	44718	DMO5 <go></go>
Benchmark prices	DMO/BENCH1	22557	44720 to 44721	DMO10 <go></go>
GEMMA ref prices (Conventionals)	GEMMA01 to 07	47216 to 47222	44800 to 44809	DMO6 <go></go>
GEMMA ref prices (I-L)	GEMMA08	47223	44805	DMO6 <go></go>
GEMMA ref prices (Strips)	GEMMA13 to 19	21291 to 21297	44850 to 44859	DM07 <go></go>
Cash announcements	DMO/CASH01	15700 to 15709	44660 to 44669	DMO9 <go></go>
T-bill tender information	DMO/CASH11	15710 to 15711	44670 to 44671	DMO9 <go></go>
Ad-hoc tender information	DMO/CASH16	15715 to 15716	44675 to 44676	DMO9 <go></go>

Contacts

Name	Position	Telephone No.	Email
Mike Williams	Chief Executive	020 7862 6533	mike.williams@dmo.gov.uk
Jo Whelan	Deputy Chief Executive	020 7862 6531	jo.whelan@dmo.gov.uk
Jim Juffs	Head of Operations	020 7862 6520	jim.juffs@dmo.gov.uk
Hamish Watson	Chief Gilts Dealer	020 7862 6530	hamish.watson@dmo.gov.uk
Nick Fisher	Head of Cash Dealing	020 7862 6518	nick.fisher@dmo.gov.uk
Steve Whiting	Press Officer	020 7862 6532	steve.whiting@dmo.gov.uk
Richard Batley	Economic Analyst	020 7862 6524	richard.batley@dmo.gov.uk
Mark Deacon	Quantitative Analyst and Web Site Publisher	020 7862 6516	mark.deacon@dmo.gov.uk
Gurminder Bhachu	Quantitative Analyst	020 7862 6512	gurminder.bhachu@dmo.gov.uk

Updated data, press releases and other information are available on the DMO web site at www.dmo.gov.uk Comments on this publication and the web site would be welcomed by either Richard Batley or Mark Deacon.